CS 61A Structure and Interpretation of Computer Programs Spring 2025 FINAL SOLUTIONS

INSTRUCTIONS

This is your exam. Complete it either at exam.cs61a.org or, if that doesn't work, by emailing course staff with your solutions before the exam deadline.

This exam is intended for the student with email address <EMAILADDRESS>. If this is not your email address, notify course staff immediately, as each exam is different. Do not distribute this exam PDF even after the exam ends, as some students may be taking the exam in a different time zone.

For questions with circular bubbles, you should select exactly one choice.

- \bigcirc You must choose either this option
- \bigcirc Or this one, but not both!

For questions with square checkboxes, you may select *multiple* choices.

- $\hfill\square$ You could select this choice.
- \Box You could select this one too!

You may start your exam now. Your exam is due at *<*DEADLINE*>* Pacific Time. Go to the next page to begin.

Preliminaries

You can complete and submit these questions before the exam starts.

- (a) What is your full name?
- (b) What is your student ID number?
- (c) What is your @berkeley.edu email address?
- (d) Sign (or type) your name to confirm that all work on this exam will be your own. The penalty for academic misconduct on an exam is an F in the course.

1. (5.0 points) What Would Python Display?

Assume the following code has been executed.

```
nest = [[[x, y] for x in range(y, 3)] for y in range(1, 3)]
def dip(s):
    if s:
        for x in dip(s[1:]):
            yield x + 1
            yield s[0]
```

Write the output that would be displayed by printing the result of each expression. If an error occurs, write ERROR.

(a) (1.0 pt) next(map(lambda x: 6 // (x - 2), range(5)))

-3

(b) (2.0 pt) nest[1]

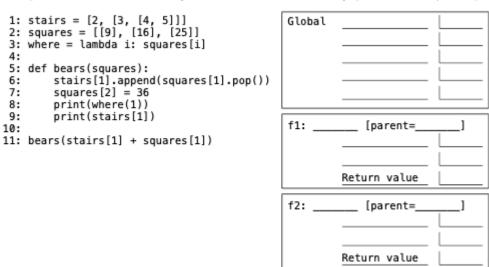
[[2, 2]]

(c) (2.0 pt) list(dip([3, 4, 5]))

[7, 5, 3]

2. (7.0 points) Square Bears on Stairs

Complete the environment diagram to answer the following questions. Only the questions will be scored.



(a) (2.0 pt) What is displayed by print(where(1)) on line 8?

[16]

(b) (3.0 pt) What is displayed by print(stairs[1]) on line 9?

```
[3, [4], 5]
```

(c) (1.0 pt) What is the order of growth of the time it takes to evaluate skipsum(s) in terms of the length of list s?

```
def skipsum(s):
    if len(s) <= 2:
        return max(s + [0])
    return max(s[0] + skipsum(s[2:]), s[1] + skipsum(s[3:]))
    logarithmic
    linear
```

- \bigcirc quadratic
- exponential
- (d) (1.0 pt) What would be the order of growth of the time to evaluate skipsum(s) if skipsum were memoized?
 - \bigcirc logarithmic
 - 🔵 linear
 - \bigcirc quadratic
 - \bigcirc exponential

3. (6.0 points) Swap Meet

Implement swap, which takes a list s and non-negative numbers t and u. It returns a list with the same elements as s, but with the elements at indices t and u swapped. Hint: (a + b) - a == b for any integers a and b.

```
def swap(s, t, u):
    """Return a new list like s but with the elements at positions t and u swapped.
    >>> letters = ['p', 'q', 'r', 's']
    >>> swap(letters, 0, 2)
    ['r', 'q', 'p', 's']
    >>> letters
    ['p', 'q', 'r', 's']
    .....
    assert min(t, u) >= 0 and max(t, u) < len(s)
    def select(i):
        if ____:
             (a)
            return _____
                     (b)
        else:
            return _____
                     (c)
    return [select(x) for x in _____ ]
                                 (d)
```

(a) (2.0 pt) Fill in blank (a). Select all that apply.

- i == t or u
 i == t and u
 i == t or i == u
 i == t and i == u
 i in [t, u]
- (b) (2.0 pt) Fill in blank (b).

s[t + u - i]

- (c) (1.0 pt) Fill in blank (c).
 - i
 i
 x
 s[i]
 s[x]
- (d) (1.0 pt) Fill in blank (d).
 -) s
 - s[t:u]
 - \bigcirc range(s)
 - range(len(s))

4. (11.0 points) Tree Spree

extend(offspring(b, x))

(a) (5.0 points)

Implement offspring, which takes a Tree instance t and a value x. It returns a list of the labels of the nodes in t that are children of nodes labeled x. The returned list can have any order.

The Tree class appears on the left side of Page 2 of the Midterm 2 study guide.

```
def offspring(t, x):
    """List the labels of all nodes whose parents are labeled x.
    >>> a = Tree(5, [Tree(6, [Tree(7), Tree(8)]), Tree(9, [Tree(10)])])
    >>> sorted(offspring(a, 6))
    [7, 8]
    >>> b = Tree(3, [Tree(5, [Tree(3, [Tree(3), Tree(5)])]), Tree(7, [Tree(3)])])
    >>> sorted(offspring(b, 3))
    [3, 5, 5, 7]
    .....
    result = []
    for b in t.branches:
        if ____:
             (a)
            result.append(_____)
                             (b)
        result._____
                 (c)
    return result
 i. (1.0 pt) Fill in blank (a).
   t.label == x
   🔘 b.label == x
   O t.label == x.label
   ○ b.label == x.label
ii. (1.0 pt) Fill in blank (b).
   \bigcirc t
   () t.label
   ○ъ
    🔵 b.label
iii. (3.0 pt) Fill in blank (c).
```

6

```
(b) (6.0 points)
```

Implement graft, which takes two Tree instances t and u and a value x. All labels in t and u are unique, and x is a label in t. It mutates t, replacing the node labeled x with u, so that u is now a node in t, and the node labeled x along with all of its descendants are removed from t.

Hint: The index method of a list takes a value x and returns the index of the first occurence of x in the list. ['a', 'b', 'c'].index('b') evaluates to 1.

```
def graft(t, u, x):
    """Mutate Tree t so that the node rooted at label x is replaced by Tree u.
```

```
>>> lemon = Tree(13, [Tree(14), Tree(15)])
  >>> lime = Tree(1, [Tree(2, [Tree(3), Tree(4, [Tree(5)])]), Tree(6, [Tree(7)])])
  >>> graft(lime, lemon, 4)
  >>> lime
  Tree(1, [Tree(2, [Tree(3), Tree(13, [Tree(14), Tree(15)])]), Tree(6, [Tree(7)])])
  >>> lime.branches[0].branches[1] is lemon
  True
  .....
  s = ____
        (d)
  if x in s:
       _____
        (e)
  else:
       for b in t.branches:
           _____
            (f)
i. (1.0 pt) Fill in blank (d).
  (] [t.label]
  () t.branches
  [b.label for b in t.branches]
```

[graft(b, u, x) for b in t.branches]

ii. (4.0 pt) Fill in blank (e).

t.branches[s.index(x)] = u

iii. (1.0 pt) Fill in blank (f).

graft(b, u, x)
return graft(b, u, x)
b = u
b.label = u.label

5. (12.0 points) Row, Row, Row Your Boat

Each Boat has a number. Each Rower has a name. The add method of a Boat takes a list of Rower instances called folks. Then, for each Rower in folks, if they can sit in the Boat, they are assigned the lowest non-negative seat number that hasn't yet been assigned for that boat (starting at 0). The seat number for each Rower is stored in the where attribute of their boat: a dictionary whose keys are Rower instances and whose values are non-negative integers. The sit method of a Rower returns True if that Rower doesn't already have a seat, and prints a message otherwise.

A Captain is a Rower that won't sit in a boat with another Captain. The sit method of the Captain class first checks for another captain in the boat and prints a message and returns None if there is one, then checks that the Captain doesn't already have a seat in a boat (and prints a message and returns None if they do), and finally claims the boat so that no other captain will sit there (and returns True).

```
class Boat:
   """A boat full of rowers.
   >>> bella, finn, hank = Rower('Bella'), Captain('Finn'), Captain('Hank')
   >>> Boat(5).add([Rower('Ace'), bella, Rower('Charlie'), finn, Rower('Ginger')])
   >>> Boat(7).add([Rower('Daisy'), finn, hank, bella, Captain('Ellie')])
   Finn in Boat 5 Seat 3 already has a seat!
   Bella in Boat 5 Seat 1 already has a seat!
   Ellie won't sit. Hank is captain of Boat 7!
   >>> print(hank)
   Hank in Boat 7 Seat 1
    .....
   def __init__(self, number):
        self.number = number # The number of the boat
                              # A dict from Rowers to seat numbers
        self.where = {}
   def add(self, folks):
        for p in folks:
            if p.sit( _____ ):
                        (a)
                              # Assign them the lowest available seat number
class Rower:
                  (b)
    """A Rower in a Boat."""
   def __init__(self, name):
        self.name = name
        self.boat = None
   def sit(self, boat):
        if self.boat is None:
            self.boat = boat
            return True
        print(self, 'already has a seat!')
   def __str__(self):
        return f'{self.name} in Boat {self.boat.number} Seat { _____ }'
                                                                  (c)
class Captain(Rower):
   """A captain will not sit in a boat that already has a captain."""
   claimed = {}
   def sit(self, boat):
        if boat not in Captain.claimed:
            if _____ :
                 (d)
                         # Claim the boat
                ____
                  (e)
                return True
        else:
            print(f"{self.name} won't sit. { _____ } is captain of Boat {boat.number}!")
```

```
(a) (1.0 pt) Fill in blank (a).
```

- self
 self.number
 Boat
- Boat.number
- (b) (3.0 pt) Fill in blank (b).

```
self.where[p] = len(self.where)
```

(c) (3.0 pt) Fill in blank (c), which evaluates to the seat number assigned to the Rower when they sat.

self.boat.where[self]

- (d) (2.0 pt) Fill in blank (d). Select all that apply.
 - □ self.boat is not None
 - super().sit(boat)
 - super(self).sit(boat)
 - super().sit(self, boat)
 - Rower.sit(boat)
 - self.Rower.sit(boat)
 - Rower.sit(self, boat)
- (e) (1.0 pt) Fill in blank (e).
 - \bigcirc claimed = True
 - self.claimed = True
 - O claimed[boat] = self
 - self.claimed[boat] = self
 - boat.captain = self
 - boat.captain = True
- (f) (2.0 pt) Fill in blank (f), which evaluates to the name of the captain that claimed this boat.

self.claimed[boat].name

(f)

6. (18.0 points) Arithmetic

(a) (8.0 points)

Implement can_equal, which takes a string digits containing a sequence of digits from 1 to 9 (no zeros) and an integer n. It returns True if there is a way to add zero or more + and - symbols to digits to form an expression that evaluates to n.

Hint: The built-in **int** can be called on a string to convert it to an integer. For example, **int('-42')** returns -42.

```
def can_equal(digits, n):
    """Whether adding + and - symbols to digits can form an expression that evaluates to n.
    >>> can_equal('45332', 14)  # 45-33+2 = 14
    True
    >>> can_equal('45332', 527) # -4+533-2 = 527
    True
    >>> can_equal('45332', 38) # 4+5-3+32 = 38
    True
    >>> can_equal('45332', 287) # -45+332 = 287
    True
    >>> can_equal('45332', -287) # 45-332 = -287
    True
    >>> can_equal('45332', 45) # Impossible
    False
    >>> can_equal('45332', 39) # Impossible
    False
    .....
    if _____ :
         (a)
        return True
    for k in range(1, _____ ):
        if _____ ([can_equal( _____ , n - sign * _____ ) for sign in [1, -1]]):
(c) (d) (e)
            return True
    return _____
             (f)
 i. (1.0 pt) Fill in blank (a).
   ○ digits == ''
   \bigcirc n == 0
   digits == '' and n == 0
   \bigcirc digits == '' or n == 0
```

ii. (1.0 pt) Fill in blank (b).

○ 10

- int(digits)
- \bigcirc int(digits) + 1
- \bigcirc len(digits)
- len(digits) + 1

iii. (1.0 pt) Fill in blank (c).

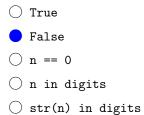
- 🔵 any
- \bigcirc all
- \bigcirc list
- \bigcirc min
- \bigcirc iter
- **iv.** (2.0 pt) Fill in blank (d).

digits[k:]

v. (2.0 pt) Fill in blank (e).

int(digits[:k])

vi. (1.0 pt) Fill in blank (f).



11

(b) (4.0 points)

The Link class appears on the left side of Page 2 of the Midterm 2 study guide.

i. (2.0 pt) Fill in blank (g) to implement join_link, a function that takes a linked list of strings s. It returns a string that contains all of the characters in all of the strings in s in order.

```
def join_link(s):
    """Return a string that concatenates all of the strings in linked list s.
    >>> join_link(Link('cs', Link('6', Link('1a'))))
    'cs61a'
    """
    if s is Link.empty:
        return ''
    return ______
    (g)
        s + str(s.rest)
        s + join_link(s.rest)
        s + join_link(s.rest.first)
        s.first + str(s.rest)
        s.first + join_link(s.rest.first)
        s.first + join_link(s.rest.first)
        s.first + join_link(s.rest.first)
```

ii. (2.0 pt) Fill in blank (h) to implement to_link, a function that takes a finite iterator t. It returns a linked list containing all of the values that t iterates over.

```
def to_link(t):
    """Return a linked list containing the values in iterator t.
   >>> to_link(iter([3, 5, 7, 9]))
   Link(3, Link(5, Link(7, Link(9))))
    .....
   try:
        return _____
                 (h)
    except StopIteration:
        return Link.empty
\bigcirc Link(t, to_link(t))
O Link(t, to_link(t.rest))
O Link(t, to_link(t).rest)
O Link(t, to_link(next(t)))
Link(next(t), to_link(t))
O Link(next(t), to_link(t.rest))
O Link(next(t), to_link(t).rest)
O Link(next(t), to_link(next(t)))
```

(c) (6.0 points)

Implement terms, a generator function that takes a string digits containing digits from 1 to 9 and an integer n for which can_equal(digits, n) returns True. It yields integers whose digits are the contents of digits and that sum to n. If there is more than one such sequence of numbers, yield any one of them. You may call can_equal, join_link, and to_link.

```
def terms(digits, n):
```

"""Yield the numbers in an expression that demonstrates can_equal(digits, n) is True.

```
>>> list(terms('45332', 38)) # 4+5-3+32 = 38
[4, 5, -3, 32]
>>> list(terms('45332', 527)) # -4+533-2 = 527
[-4, 533, -2]
.....
assert can_equal(digits, n)
digits = to_link(iter(digits)) # Create a linked list over one-digit strings
first = 0
while digits:
    first = _____
             (i)
    rest = _____
             (j)
    if can_equal(rest, n - first):
       yield first
        first, n = 0, n - first
    elif can_equal(rest, n + first):
        _____
          (k)
        first, n = 0, n + first
    digits = digits.rest
```

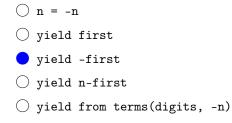
i. (3.0 pt) Fill in blank (i).

first * 10 + int(digits.first)

ii. (2.0 pt) Fill in blank (j).

join_link(digits.rest)

iii. (1.0 pt) Fill in blank (k).



7. (10.0 points) Finally Some Scheme

(a) (6.0 points)

Implement except-last, a procedure that takes a list s and returns a list with all of the elements of s except the last one. If there is no last element because s is empty, return nil.

i. (2.0 pt) Fill in blank (a).

(or (null? s) (null? (cdr s)))

ii. (1.0 pt) Fill in blank (b).

```
) s
```

```
🔘 (cdr s)
```

- \bigcirc (cdr (cdr s))
- \bigcirc (except-last s)
- (except-last (cdr s))
- (except-last (cdr (cdr s)))
- iii. (3.0 pt) Fill in blank (c) below to implement except-last-k, which takes a non-negative integer k and a list s. It returns a list with all of the elements of s except the last k elements. If there are k or fewer elements, return nil. You may call except-last.

(except-last-k (- k 1) (except-last s))

(b) (4.0 points)

Assume the following code had been evaluated and that except-last is implemented correctly.

(define-macro (mystery expr other) (append (except-last expr) (list other)))

What would Scheme display as the value of the following expression? Write ERROR if an error occurs.

- i. (2.0 pt) (cons 2 (mystery (cons 3 nil) '(4)))
 - (2 4)(2 (4))
 - (2 3 4)
 - (2 3 (4))
 - (2 (3 4))
 - (2 (3 (4)))
 - \bigcirc ERROR

ii. (2.0 pt) (mystery (* (+ 2 3) (+ 4 (/ 2 0))) (- 5 2))

- Оз
- 0 5
- 8 ()
- 15
- 20
- 0 35
- ⊖ ERROR

8. (6.0 points) WHERE Brainrot='Italian'

The who table has one row per character with its name (a unique string), size (a number), and kind (a string). The kinds table has one row per kind that shows whether it's living ('yes' or 'no') and what kind it is (a unique string).

who:	name	size	kind		kinds:			Result Part (b):	
	tralalero tralala	800.0	reptile		living	wha	t	name	number
	bombardiro crocodillo	600.0	reptile		yes	mam	mal	bombardiro crocodillo	1
	lirili larila	1500.0	mammal		yes	rep	tile	brr brr patapim	2
	capuchino assassino	60.0	object	1	no	obj	ect	capuchino assassino	2
	brr brr patapim	80.0	mammal]				chimpanzini bananini	2
	chimpanzini bananini	90.0	mammal	1	Result Part ((a):	total	lirili larila	1
	tung tung tung sahur	200.0	object				3070.0	tralalero tralala	2

(a) (3.0 pt) Fill in blank (a) to create a one-row, one-column table containing the total size of all characters that have a living kind.

 \bigcirc who JOIN kinds ON kind=what WHERE kind=living

🔘 who JOIN kinds ON kind=what WHERE kind='living'

- who JOIN kinds ON kind=what WHERE living=yes
- 🔵 who JOIN kinds ON kind=what WHERE living='yes'
- who JOIN kinds ON kind=kinds WHERE kind=living
- \bigcirc who JOIN kinds ON kind=kinds WHERE kind='living'
- \bigcirc who JOIN kinds ON kind=kinds WHERE living=yes
- \bigcirc who JOIN kinds ON kind=kinds WHERE living='yes'
- (b) (3.0 pt) Two characters can battle if the smaller one is at least half the size of the larger one (or they are the same size). Fill in blank (b) to create a table with one row per character that has two columns: the character's name and the number of other characters it can battle. For example, lirili larila can only battle tralalero tralala because all other characters are too small. Do not include rows for characters that cannot battle any other characters. Select all that apply.

SELECT a.name, COUNT(*) FROM who AS a, who AS b WHERE a.name!=b.name AND _____ GROUP BY a.name;

(b)

- \Box a.size >= b.size * 0.5
- \Box b.size >= a.size * 0.5
- \Box a.size >= b.size * 0.5 OR b.size >= a.size * 0.5
- a.size >= b.size * 0.5 AND b.size >= a.size * 0.5
- □ MIN(a.size, b.size) >= b.size * 0.5
- □ a.size >= MAX(a.size, b.size) * 0.5
- MIN(a.size, b.size) >= MAX(a.size, b.size) * 0.5
- MIN(a.size / b.size, b.size / a.size) >= 0.5
- □ MAX(a.size / b.size, b.size / a.size) >= 0.5

9. (0.0 points) A+

These two A+ questions are not worth any points. They can only affect your course grade if you have a high A and might receive an A+. Finish the rest of the exam first!

(a) (0.0 pt) Fill in the blank to implement swap, which takes a list s and non-negative numbers t and u. It returns a list with the same elements as s, but with the elements at indices t and u swapped. Do not write if, and, or, or lambda. You may not call functions from elsewhere on the exam. Hint: Try using a dictionary.

```
def swap(s, t, u):
    """Return a new list like s but with the elements at positions t and u swapped.
    >>> letters = ['p', 'q', 'r', 's']
    >>> swap(letters, 0, 2)
    ['r', 'q', 'p', 's']
    >>> letters
    ['p', 'q', 'r', 's']
    """
    return [ ______ for x in range(len(s)) ]
    s[{t: u, u: t}.get(x, x)]
```

(b) (0.0 pt) Fill in the blank to implement equal, which takes a string digits containing digits from 1 to 9 and an integer n for which can_equal(digits, n) returns True. It returns a string s containing all of digits and zero or more + or - symbols such that eval(s) == n. You may call eval and can_equal. If there is more than one possible return value, return any of them. Important: For credit, your implementation must ensure that the generator returned by f only yields as many values as necessary for correctness (and no more).

```
def equal(digits, n):
    """Return a string containing digits and + and - that evaluates to n.
   >>> equal('45332', 527)
    '-4+533-2'
   >>> equal('45332', 38)
    '4+5-3+32'
    .....
   assert can_equal(digits, n)
   def f(digits):
        yield digits
        yield '-' + digits
        for k in range(1, len(digits)):
            for rest in f(digits[k:]):
                yield digits[:k] + '+' + rest
                yield digits[:k] + '-' + rest
                yield '-' + digits[:k] + '+' + rest
                yield '-' + digits[:k] + '-' + rest
   return _____
  next(filter(lambda x: eval(x) == n, f(digits)))
```

No more questions.